

UNIVERSITAS MUHAMMADIYAH JAKARTA FAKULTAS TEKNIK

KEPUTUSAN DEKAN

Nomor: 148 Tahun 2022

Tentang:

PELAKSANAAN PENELITIAN DAN PENGABDIAN MASYARAKAT DALAM UNSUR PENELITIAN DOSEN TETAP FAKULTAS TEKNIK UNIVERSITAS MUHAMMADIYAH JAKARTA SEMESTER GANJIL 2022/2023

بِسْمِ اللَّهِ الرَّحْمَنِ الرَّحِيْمِ

Dekan Fakultas Teknik Universitas Muhammadiyah Jakarta

Menimbang

- : a. bahwa penelitian dan pengabdian masyarakat dosen tetap Fakultas Teknik Universitas Muhammadiyah Jakarta adalah merupakan salah satu unsur pelaksanaan catur dharma perguruan tinggi.
 - b. bahwa berdasarkan butir a tersebut di atas, pelaksanaan penelitian dan pengabdian masyarakat dosen tetap harus mengacu kepada Panduan Pengisian Beban Kinerja Dosen (BKD) LLDIKTI Wilayah III.
 - c. bahwa untuk itu perlu ditetapkan dengan Keputusan Dekan.

Mengingat

- : 1. Undang-undang Republik Indonesia, Nomor: 20 tahun 2003 tentang Sistem Pendidikan Nasional;
 - 2. Undang-undang Nomor: 12 Tahun 2012 tanggal 10 Agustus 2012 tentang Pendidikan Tinggi;
 - 3. Peraturan Pemerintah Nomor: 04 Tahun 2014 tentang Penyelenggaraan Pendidikan Tinggi dan Pengelolaan Perguruan Tinggi;
 - 4. Undang-undang Republik Indonesia Nomor: 14 Tahun 2005 tentang Guru dan Dosen.
 - 5. Peraturan Menteri Pendidikan dan Kebudayaan Republik Indonesia Nomor: 3 Tahun 2020 tentang Standar Nasional Pendidikan Tinggi;
 - 6. Pedoman Pimpinan Pusat Muhammadiyah Nomor: 02/PED/I.0/B/2012 tanggal 16 April 2012 tentang Perguruan Tinggi Muhammadiyah;
 - 7. Statuta Universitas Muhammadiyah Jakarta Tahun 2022;
 - 8. Keputusan Rektor Universitas Muhammadiyah Jakarta Nomor: 364 Tahun 2020 tanggal 9 Juli 2020 tentang Pengangkatan Dekan Fakultas Teknik Universitas Muhammadiyah Jakarta masa jabatan 2020-2024.

Memperhatikan : Hasil rapat Dekanat tanggal 14 Oktober 2022 tentang unsur penelitian dosen tetap semester ganjil 2022/2023.

MEMUTUSKAN:

Menetapkan : Keputusan Dekan tentang Pelaksanaan Penelitian dan Pengabdian Masyarakat Dalam

Unsur Penelitian Dosen Tetap Fakultas Teknik Universitas Muhammadiyah Jakarta

semester ganjil 2022/2023.

Pertama : Ketentuan Unsur Penelitian dan Pengabdian Masyarakat sebagaimana dimaksud

dalam keputusan ini sesuai dengan Panduan Pengisian Beban Kinerja Dosen (BKD)

LLDIKTI Wilayah III.

Kedua : Salinan keputusan ini disampaikan kepada yang bersangkutan dan pihak-pihak terkait

untuk diketahui, dipedomani, dan dapat dilaksanakan dengan sebaik-baiknya sebagai

amanah.

Ketiga : Keputusan ini berlaku sejak tanggal ditetapkan dan apabila di kemudian hari terdapat

kekeliruan, akan diadakan perbaikan sebagaimana mestinya.

Ditetapkan di: Jakarta

Pada tanggal: 23 Rabiul Awwal 1444

19 Oktober 2022

an Purnawan, S.T., M.Chem.Eng.

NID: 20.773.



UNIVERSITAS MUHAMMADIYAH JAKARTA FAKULTAS TEKNIK

KEPUTUSAN DEKAN

Nomor: 07 Tahun 2023

Tentang:

SUSUNAN KEPENGURUSAN INTERNATIONAL JOURNAL OF CIVIL ENGINEERING AND INFRASTRUCTURE PERIODE 2023 - 2026 PROGRAM STUDI TEKNIK SIPIL FAKULTAS TEKNIK UNIVERSITAS MUHAMMADIYAH JAKARTA

بسم اللهِ الرَّحْمَنِ الرَّحِيْم

Dekan Fakultas Teknik Universitas Muhammadiyah Jakarta

Menimbang

- : a. bahwa International Journal of Civil Engineering and Infrastructure Program Studi Teknik Sipil Fakultas Teknik Universitas Muhammadiyah Jakarta merupakan wadah untuk penyebaran informasi tentang hasil penelitian maupun karya ilmiah dosen khususnya di bidang Teknik Sipil.
 - b. bahwa berdasarkan butir a tersebut di atas, perlu menetapkan pengurus International Journal of Civil Engineering and Infrastructure Program Studi Teknik Sipil Fakultas Teknik Universitas Muhammadiyah Jakarta.
 - c. bahwa untuk itu perlu ditetapkan dengan Keputusan Dekan.

Mengingat

- : 1. Undang-undang Republik Indonesia, Nomor: 20 tahun 2003 tentang Sistem Pendidikan Nasional;
 - 2. Undang-undang Nomor: 12 Tahun 2012 tanggal 10 Agustus 2012 tentang Pendidikan Tinggi;
 - 3. Peraturan Pemerintah Nomor: 04 Tahun 2014 tentang Penyelenggaraan Pendidikan Tinggi dan Pengelolaan Perguruan Tinggi;
 - 4. Undang-undang Republik Indonesia Nomor: 14 Tahun 2005 tentang Guru dan Dosen.
 - 5. Peraturan Menteri Pendidikan dan Kebudayaan Republik Indonesia Nomor: 3 Tahun 2020 tentang Standar Nasional Pendidikan Tinggi;
 - 6. Pedoman Pimpinan Pusat Muhammadiyah Nomor: 02/PED/I.0/B/2012 tanggal 16 April 2012 tentang Perguruan Tinggi Muhammadiyah;
 - 7. Statuta Universitas Muhammadiyah Jakarta Tahun 2022;
 - 8. Keputusan Rektor Universitas Muhammadiyah Jakarta Nomor: 364 Tahun 2020 tanggal 9 Juli 2020 tentang Pengangkatan Dekan Fakultas Teknik Universitas Muhammadiyah Jakarta masa jabatan 2020-2024.

Memperhatikan : Surat Kaprodi Teknik Sipil Nomor: 03/F.4.1.1-UMJ/I/2023 tanggal 09 Januari 2023 perihal pengurus jurnal IJCEI.

MEMUTUSKAN:

Menetapkan : Keputusan Dekan tentang Kepengurusan International Journal of Civil Engineering and

Infrastructure Periode 2023-2026 Program Studi Teknik Sipil Fakultas Teknik

Universitas Muhammadiyah Jakarta.

Pertama : Mengangkat nama-nama sebagaimana tercantum dalam lampiran keputusan ini

sebagai *Pengurus International Journal of Civil Engineering and Infrastructure* Periode 2023-2026 Program Studi Teknik Sipil Fakultas Teknik Universitas Muhammadiyah

Jakarta.

Kedua : Segala biaya yang timbul sebagai akibat diterbitkannya keputusan ini dibebankan pada

anggaran Program Studi Teknik Sipil Fakultas Teknik Universitas Muhammadiyah

Jakarta

Ketiga : Salinan keputusan ini disampaikan kepada yang bersangkutan dan pihak-pihak yang

terkait untuk diketahui, dipedomani, dan dilaksanakan dengan sebaik-baiknya.

Keempat : Keputusan ini berlaku sejak tanggal ditetapkan dan berakhir pada tanggal 16 Januari

2026. Apabila di kemudian hari terdapat kekeliruan, akan diadakan perbaikan

sebagaimana mestinya.

Ditetapkan di: Jakarta

Pada tanggal: 25 Jumaadil Akhir 1444

17 Januari 2023

* 2/11/1/

rfan Purnawan, S.T., M.Chem.Eng.

JID: 20 773

Tembusan:

1. Dekanat

2. Ka. Prodi Teknik Sipil

Lampiran Surat Keputusan Dekan FT-UMJ.

Nomor: 07 Tahun 2023

Tanggal: 25 Jumaadil Akhir 1444 / 17 Januari 2023

SUSUNAN KEPENGURUSAN INTERNATIONAL JOURNAL OF CIVIL ENGINEERING AND INFRASTRUCTURE PERIODE 2023 - 2026 PROGRAM STUDI TEKNIK SIPIL FAKULTAS TEKNIK UNIVERSITAS MUHAMMADIYAH JAKARTA

Pemimpin Redaksi

Dr. Mohammad Immamudin, S.T., M.T. (Universitas Muhammadiyah Jakarta, Indonesia)

Mitra Bestari / Peer Reviewer

Prof. Dr. Ir. Bambang Soenarto, Dipl.HE, M.Eng. (Universitas Tama Jagakarsa, Indonesia)

Prof. Dr. Ir. Mudjiastuti Handajani, M.T. (Universitas Muhammadiyah Surakarta/APTI, Indonesia)

Abdul Halim Hamdany, S.T., MSc., Ph.D. (Nanyang Technological University, Singapore).

Iswandaru Widyatmoko, Ph.D., Ceng., FCIHT FIAT (Sheffield Hallam University, Inggris)
Dr. Alfrendo Satyanaga, B.Eng., M.Sc., Ph.D. (Nazarbayev University, Kazakhstan).

Staf Redaksi

Ir. Trijeti, M.T. (Universitas Muhammadiyah Jakarta, Indonesia) Rahmad Irianto, S.T., M.Sc. (Universitas Muhammadiyah Jakarta, Indonesia) Budiman, S.T., M.T. (Universitas Muhammadiyah Jakarta, Indonesia) Basit Al-Hanif, S.T., M.T. (Universitas Muhammadiyah Jakarta, Indonesia)

Desain Kreatif dan Administrator Web

Noviandi Putra Darsono, S.T. (Universitas Muhammadiyah Jakarta, Indonesia)

Man Purnawan, S.T., M.Chem.Eng.

VID: 20.773



HOME ABOUT LOGIN REGISTER CATEGORIES SEARCH CURRENT ARCHIVES

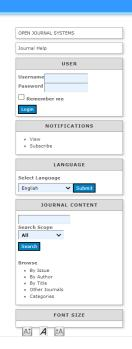
Home > Vol 2, No 2 (2022)

International Journal of Civil Engineering and Infrastructure

International Journal of Civil Engineering and Infrastructure (IJCEI) is a journal in the scope of civil engineering created by the Civil Engineering Study Program at the University of Muhammadiyah Jakarta with the spirit of international publications for the development of civil engineering science. IJCEI Muhammadiyah University Jakarta invites researchers, lecturers, reviewers, practitioners, industry and observers as well as under graduated, post graduated and doctoral students to submit their papers or scientific articles. The incoming paper will be peer-reviewed. After the review process is complete, the results of the review will be informed to the author of the paper through the Open Journal System (OJS) and also via the author's email. IJCEI is published twice a year. IJCEI is published every month periodically March and October.



e-ISSN: 2776-2580



SIMULATION OF RING CONNECTION MODIFICATION ON FLARE STACK STRUCTURE Budi Satiawan / Basit 41 Hanif / Tanjung

Budi Satiawan / Basit Al Hanif / Tanjung Rahayu Raswitaningrum

NUMERICAL MODELLING ON BEHAVIOUR OF COLD-FORMED STEEL UNLIPPED UNDER COMBINED COMPRESSION AND BENDING ACTIONS

Tanjung Rahayu Raswitaningrum / Budiman / Basit Al Hanif / Sahrul Mujib

DESAIN CHANGES IN A SHORT DURATION CONSTRUCTION PROJECT WITH COST AND TIME BOUNDARIES: A PROJECT DEVIEW

Rachmad Irwanto

STUDY ON FREE VIBRATION OF SKEW PLATES USING FINITE ELEMENT METHOD Budiman VALUE STREAM MAPPING FOR WASTE IDENTIFICATION IN THE LOW COST HOUSE CONSTRUCTION PROCESS (CASE STUDY: XYZ HOUSING) Nurlaelah

THE TRAVEL TIME PERFORMANCE
ANALYSIS OF THE COMMUTER LINE
TRAIN (KRL) (CASE STUDY: THE
COMMUTER LINE TRAIN BLUE LINE
CORRIDOR, BEKASI-JAKARTA KOTA)
Bayu Aji Pangestu / Imanda Satya
Soerjatmodjo / Noviandi Putra Darsono

NUMERICAL STUDY ON BEHAVIOUR
OF COLD-FORMED STEEL UNLIPPED
CHANNEL SUBJECT TO AXIAL
COMPRESSION

Hidayat Mughnie / Budiman / Rachmad Irwanto / Muhammad Taufiq Al Hafidz

NORMALIZATION ANALYSIS OF BUARAN RIVER USING THE HEC-RAS APPLICATION (THE BUKIT KENCANA RESIDENTIAL AREA TO JAKARTA CIKAMPEK TOLL)

Mohammad Imamuddin

CIVIL ENGINEERING DEPT. - UNIVERSITY OF MUHAMMADIYAH JAKARTA Volume 2 | Number 2 | Page 1 – 75 | October 2022



International Journal of Civil Engineering and Infrastructure Vol. x, No. x, February 2021

VALUE STREAM MAPPING FOR WASTE IDENTIFICATION IN THE LOW COST HOUSE CONSTRUCTION PROCESS (CASE STUDY: XYZ HOUSING)

Nurlaelah¹
¹Civil Engineering Study Program, Muhammadiyah Jakarta University,
Jl. Cempaka Putih Tengah 27, Indonesia

Email: nurlaelah@umj.ac.id

ABSTRACT

XYZ housing is a low cost housing created by developers with low-income individuals in mind. However, a lot of individuals bemoan the state of their houses because of flaws like leaks, peeling paint, and other issues. This is unquestionably connected to the way the contractor handled the construction process. When there are signs of waste, particularly when there are delays and waste inventories, it is possible that there will also be additional sorts of waste throughout implementation. By employing the value stream mapping method, this study seeks to both detect and simultaneously minimize or eliminate waste that happens during the construction of affordable homes. Two key tasks are completed: creating an overview of the current state map, which represents the state of the development process currently, and offering solutions and suggestions for improvement given as a future state map.

Keyword: Waste, Low Cost Housing, Value Stream Mapping

1. INTRODUCTION

In Bekasi, West Java, there is a company called XYZ Houses that constructs low-cost housing. The developer assigns the contractor the task of constructing the home in line with the work order that has been made and approved by both parties during implementation. If the contractor receives a project to build 10 dwellings, they will proceed according to the current stages. starting with construction of the foundations, walls, roofing, and deuker, then cleaning. The contractor will first carry out excavation work from the first housing unit to the tenth housing unit as part of the process.

However, there are still a lot of signs that waste happened throughout the construction of this house. Building faults, which occur from work that does not adhere to standards and criteria, are one of the most obvious signs of waste. Leaks, cracked walls, painting streaks, damaged ceilings, hygienic damage, broken wooden door and window frames, and cracked ceramic floors and walls are some of the defects that characterize this flaw. Even up to 2021, reports from Indonesian consumer organizations (YLKI) and Ombudsman foundations indicated that the quality of affordable housing was insufficient and a recurrent issue. The completion residential building that does not follow work orders is another sign of waste. According to preliminary findings at XYZ House, there is a delay at the start of the housing construction process, which is an activity in which construction workers wait, either for materials or for instructions from the supervisor. For tasks requiring material, primarily the kind of sand and ceramic material that the provider is taking too long to deliver. This makes sense given that the two types of material are imported from sources in the Karawang and Cilegon regions, which are outside the Bekasi area.

Based on the aforementioned information, we require a concept method that can be used broadly. The Lean Manufacturing idea, which derives from the Toyota Production System (TPS), has been

applied successfully in the manufacturing sector. Lean Construction is the concept method used in the construction sector (LC). In order to develop changes in the housing construction process, the first step is to identify all waste and the cause of the issue. This can be accomplished by locating waste and raising the contractor's value through the use of LC tools, one of which is value stream mapping (VSM). By assisting in the identification of the stages of value added in a process stream (value stream) and the elimination of the phases of nonvalue added or waste, VSM is used as a tool to facilitate the lean implementation process (Irawan, 2007). However, in light of the data that has been presented, it is important to consider how Value Stream Mapping and the Lean Construction concept approach might be used to address the issue of waste in the construction of low-cost housing.

2. LITERATURE REVIEW

a. Housing Projects in Indonesia

Individual communities and housing developers work together to complete housing developments in Indonesia. While the bulk of the housing needs are met by Perumnas and real estate developers, the fulfillment of specific community housing needs is accomplished gradually. The forms of housing include the following, as listed by Wulan (2008) and summarized in the opinion of (Suparno, 2006) and SNI 03-1733-2004 Procedures for Urban Housing Environmental Planning: 1. Cheap housing is a category of housing that is typically only available to those with low incomes and little spending power. 2. Middle- and upper-class households are typically the only ones who can afford medium-sized dwellings. Facilities and infrastructure supporting the operation, such as road hardening, are available in this sort of dwelling. 3. Luxury housing is a category of dwelling reserved for affluent individuals. This kind of home is furnished with very operating facilities extensive infrastructure, including sports facilities, parks and play areas, meeting rooms,

shopping malls, and even recreational facilities. Housing Combination 4 (Simple, Medium and Luxury) Combining affordable, moderately priced, and opulent dwelling in one location is known as combined housing. The 1: 3: 6 concept, which compares one luxury house, three midrange houses, and six simple dwellings, is frequently used to build housing that mixes the three categories of housing.

b. Waste in Construction Project

Activities that do not add value (NVA) are referred to as waste in the lean thinking paradigm (Josephson, et al, 2007). Ohno, the creator of the Toyota Production System theory (Hicks et al., 2004), asserted that there are seven different types of waste that can be produced in a number of manufacturing industry production processes, including:

- 1. Overproduction is the act of generating excess amounts of finished or semi-finished commodities.
- 2. Waiting on the arrival of content, information, equipment, and equipment that doesn't offer value is referred to as a delay.
- 3. Excessive transportation, which refers to the movement of goods, information, tools, and tools that don't bring value but incur costs.
- 4. Inappropriate processing, which is the occurrence of actions that are inconsistent with the technique or process of production operations as a result of the employment of tools that are inconsistent with their intended uses or mistakes in operating systems or procedures.
- 5. An abundance of finished goods or surplus raw materials in the warehouse, often known as excessive inventory.
- 6. Unnecessary motion is movement that is not ergonomic due to poor workstation design or ineffective work practices.
- 7. A defect is a flaw in a product that necessitates rework, a lot of scrap, and customer claim work (repair).

Ohno's suggestion to categorize the aforementioned waste kinds gradually gained traction and was accepted by the

construction sector. According to some following researchers. the factors contribute to NVA waste: poor quality (Alwi, et al., 2002); excessive inspection at the project site (Rahman, et al., 2012); waiting for equipment repair (Ralph, et al., 2012; Senaratne, et al., 2008); failing to listen and speak (Macomber, et al., 2004); poor vehicle and truck movements (Emuze, 2013); and Long walking distances (Tersine, 2004), unnecessary and excessive material orders (Arleroth, et al., 2011; Rahman, et al., 2012), excess materials at the project site (Emuze, 2013), excessive material handling (Ralph, et al., 2012; Alwi, et al., 2002), too much information (Macomber, et al., 2004), and too much oversight are all examples of such issues (Senaratne, et al, 2008; Modegh, 2013).

c. Lean Construction (LC)

According to (Gresh, 2011), the LC can be used in place of traditional construction management because. in general. traditional construction management places an emphasis only on conversion activities and pays little attention to the issue of managing systems and design processes into flow activities, whereas LC has at least two (two) focus areas, namely waste reduction and flow management. The production system consists of two aspects: 1) Conversion of materials, information, and other inputs into a product, and 2) Flow, where nonvalue-adding processes like inspection, waiting, and movement are minimized or even completely eliminated.

Applying LC principles can make the implementation of the Lean Construction concept more effective. As stated by (Aziz, 2013), for instance: 1. Specify the Value, which means determining the needs of consumers and the actions that add "value." 2. Value Stream, which entails removing all actions that do not provide "value." 3. Flow, or making sure the information and material flow along the supply chain is efficient. 4. Pull, which makes certain that supplies are prepared and that materials and information are obtained when needed (prepare). 5. Perfection, which guarantees

that the goods arrive in the hands of the customers on schedule and in accordance with their requirements. The residential construction business can only successfully implement the aforementioned concepts by concentrating on streamlining the complete process and integrating stakeholders including developers. contractors, and subcontractors. It is anticipated that a home with good quality in accordance with customer expectations will be attained by continual improvement through waste elimination along the flow process. Use of the LC tool known as Value Stream Mapping will enable all LC concepts to be applied more successfully (VSM).

d. Value Stream Mapping (VSM)

VSM is a flow chart that describes and enhances the movement of materials and information using a symbol known as "Lean Language." With the least amount of waste possible, VSM seeks to offer the best value to customers through the value creation processes of: 1. Design (concept for customer), 2. Development (order and delivery), and 3. Sustainable (project life cycle) (Shook, 2009). VSM visualizes the time, processes, and information flow that occur during the construction process. Waste is the term used to describe activities that do not provide "value." Utilizing VSM, the present state map is located and examined, allowing for the identification of any waste that needs to be eradicated. Then comes a map of the future state, which represents the resolution to the problems that now exist.

Given the numerous players and possibilities for abnormalities in the construction process, VSM will particularly helpful to apply to housing projects. Additionally, VSM will offer comprehensive information that can be used as a guide for making decisions regarding scheduling, unpredictable processes, reorganizing the construction process, and identifying the top priority that needs to be carried out by contrasting the maps of the present and the future

states. The findings demonstrate that overall performance has increased, as seen by a steady process flow, consistent activity timing, and quick change responsiveness (Haitao, 2009).

- 3. THE DEPICTION OF THE CURRENT STATE MAP OF THE PROCESS OF BUILDING HOUSES IN LOW-COST HOUSING
- a. Identification of The Housing Construction Process by The Contractor

The foreman plays a crucial part in overseeing the workers and the supply of materials at the project site for all of the work. The foreman must closely monitor the availability of personnel and resources on the job site and give instructions to construction workers at each step of the job. The foreman is required to find a substitute or roll out workers as soon as there are workers who are absent (due to illness or other demands). In order to ensure that there are no "defects" or irregularities in the dwellings employees have built, the foreman must also oversee and inspect the work performed by the laborers. The foreman must also be able to communicate effectively with the field supervisor on the caliber and advancement of the work.

The work performed by the contractor is to follow the order of work on housing construction as shown in Figure 1 below, which is based on the findings of the interview process with the foreman and field supervisor:

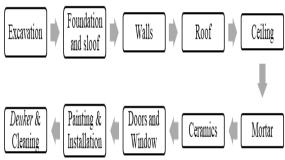


Figure 1. The Sequence of Work on XYZ Housing Construction

Figure 1 depicts the normal workflow of a contractor, from excavation to finishing work. Workers excavating from the first house to the tenth house carry out the operation when a contractor receives a project with ten dwelling units. From the first house to the last house, and so forth, until the last step, workers also complete foundation and roof work (finishing).

b. Daily Cycle Time, Delay and Labor (Mandays).

Based on observations and measurements, 164 low-cost housing units were constructed by XYZ Housing

with the help of 6 contractors over the 2018–2019 period. Data collection at this stage takes the form of development process time, which is the cycle time for each work, and data delay, which happens at the start of the process. Based on manual direct measurements taken at the project site, both types of data were collected. Based on the foreman's views and knowledge, labor data are also required.

Additionally, each development step is given a timer, and the results are displayed in Table 1 below.

Tabel 1. Average Cycle Time, Delay, and Labor Per Unit of Homes in XYZ Housing

No	Work order	Cycle Time (CT)/ number of housing units	Delay/ numbe r of housin g units	CT+Delay / number of housing units	CTx(CT+Delay) / number of housing units	Labor (mandays)
1	Excavatio	40/164	7/164 =	47/164= 0,29	40x47/164=	47x17/164=
	n	= 0,24	0,04		11,46	4,87~ 5
2	Foundatio n and sloof	114/164 = 0,7	11/164 = 0,07	125/164=0,76	114x125/164= 86,89	125x24/164= 18,29~ 18
3	Walls	150/164 = 0,91	23/164 = 0,14	173/164=1,05	150x173/164= 158,23	173x24/164= 25,32~25
4	Roofs	67/164 = 0,41	28/164 = 0,17	95/164=0,58	67x95/164= 38,81	95x14/164 = 8,11~ 8
5	Ceiling	46/164 = 0,28	19/164 = 0,12	65/164=0,4	46x65/164= 18,23	65x16/164= 6,34~ 6
6	Mortar	153/164 = 0,93	19/164 = 0,12	172/164=1,05	153x172/164= 160,46	172x16/164= 16,78~ 17
7	Ceramics	56/164 = 0,34	22/164 = 0,13	78/164=0,48	56x78/164= 26,63	78x13/164= 6,18~ 6
8	Doors and windows	56/164 = 0,34	26/164 = 0,16	82/164=0,5	56x82/164= 28	82x12/164= 6
9	Paint and installatio	50/164 = 0,3	19/164 = 0,12	69/164=0,42	50x69/164= 21,04	69x13/164= 5,47~ 6

Tabel 1. Average Cycle Time, Delay, and Labor Per Unit of Homes in XYZ Housing								
(Continuation)								

No	Work order	Cycle Time (CT)/ number of housing units	Delay/ numbe r of housin g units	CT+ <i>Delay /</i> number of housing units	CTx(CT+Delay) / number of housing units	Labor (mandays)
10	Deuker &	38/164	8/164=	46/164=0,28	38x46/164=	46x12/164=
	cleaning	= 0.23	0,05		10,66	3,37~
						3
	Total	4,7 days	1,11	5,8 days	560,42 days	100 mandays
			days			

The contractor then processes all the data (cycle time, delay, and labor) using the I-Graf software to describe the current activities of the housing construction process (current state map). The following time hypotheses were used: 1. A 9-hour workday (from 8:00 to 17:00), with a 1-hour lunch break (12.00 - 13.00).

- 2. There is only one shift of work and no overtime.
- 3. There are six workdays in a week.
- 4. A month has four weeks.

Figure 2 below shows the outcomes of designing the current state map using the IGraf program.

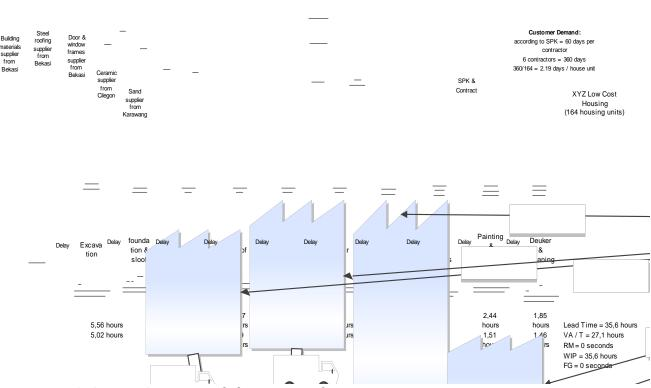


Figure 2. Current State Map of The Process of Low-cost Housing in XYZ Housing

Figure 2 shows that the typical contractor needs 35,6 hours to complete one housing unit (35.6 / 9 hours = 3.96 days), which is also the total amount of work still being done (WIP). When compared to NVA (nonvalue added) time, which is 3.96 - 3.01 = 0.95 days, VA (value added) time is 27.1 hours (27.1 / 9 hours = 3.01 days). Even though the VA time is longer than the NVA time, this still does not match the developer's customer demand (SPK) of 2.19 days per housing unit, necessitating an evaluation of how well house building has been implemented in each of the processes undertaken.

c. Identification of waste in the process of building houses in XYZ housing

According to Figure 2, it appears that delay and inventory are the two main wastes that occur in XYZ housing. During the construction process, workers engage in the waiting activity of delay. While inventory is a collection of building materials that have accumulated in a storage facility owing to a poor material handling system and is managed by personnel who have specialized in handling material (logistics). These two waste categories will be covered in detail in the paragraphs that follow.

1). Delay

Waiting to begin the task at the beginning of the procedure is the activity known as delay. Both waiting for supplies to arrive from the storage facility and waiting for the start of work because the preceding step wasn't finished properly.

The activities of waiting for materials include waiting for materials from storage warehouses to be used in housing units, as well as waiting for materials from suppliers, primarily for sand material coming from suppliers in Karawang and ceramic materials coming from suppliers in Cilegon, according to information obtained from the foreman and field supervisor as well as direct observations. Given that the two supplier locations are somewhat far from the project location, a lengthier

delivery time is expected, which is understandable. Activities generally wait for work to start since the prior step took longer than expected to finish. Other wastes include waste overproduction, defect, motion, transportation, and processing that happen at each stage of the process are to blame for this.

The act of manufacturing items in excess is known as overproduction. When it comes to the construction of affordable housing, this is characterized by employees producing too much cement and iron poles for columns. sloofs, and ringbalks. Overproduction is a wasteful work activity that raises unneeded expenses. A defect is something that happens during building process that was not anticipated, such as damaged walls, leaking roofs, peeling paint, etc. This occurs as a result of the materials and production processes not meeting the standards and criteria.

Work in progress (WIP) for each job may be affected as a result of workers having to repair and rework. Construction emplovees who wander around unnecessarily, such as to talk on the phone or play games on their phones, may neglect their work. As a result, there is a delay and the amount of work in progress increases. While transit is the act of moving goods from warehouses with inadequate storage. This occurs due to a lack of laborers and carts to move goods, as well as poor road conditions (muddy roads) near the project site. Finally, processing is the act of processing work that does not adhere to specifications, such as improperly mixing cement and sand, installing ceramic tiles that have not been pre-soaked, excavating too deeply, etc.

2) Inventory

Inventory is the accumulation of products in a storage facility as a result of unorganized material goods. Due to poor storage systems and storage circumstances, this may result in material damage or decreased material quality. Therefore, if the low-quality material is still used, it will

have an effect on the building flaw, necessitating repair and rework labor.

Inventory happens because logistical personnel are in charge of the available stock. For instance, regulating the quantity and condition of materials arriving from suppliers, organizing the contents in the storage warehouse, hiring more staff to transfer materials out of the storage warehouse, and providing carts material transportation. Additionally, the logistics officer must closely communicate the material's availability to the contractor so that the order may be instantly revised if the material runs out and the work can be completed right away.

Stee

4. CREATE A FUTURE STATE MAP OF THE HOMEBUILDING PROCESS IN XYZ HOUSING.

The current state map previously defined the conditions of the house construction process, and the future state map represents the condition of changes to those conditions. The delay and inventory wastes, which have been identified as the two main wastes in the current state map, have each been provided solutions and recommendations. The future state map displayed in Figure 3 below is summarized in the paragraphs that follow.

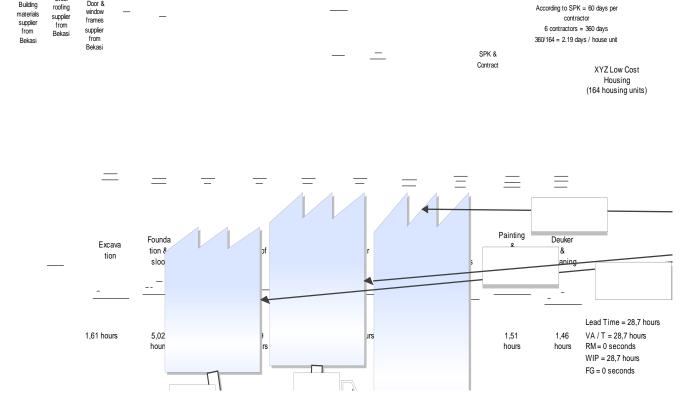


Figure 3. Future State Map in XYZ Housing

According to Figure 3, it appears that the delay at the beginning of the process has been minimized or removed, changing the lead time from the initial 35.6 hours (35.6 / 9 = 3.96 days) to 28.7 hours (28.7 / 9 = 2.8 days). It is suggested that the sand supplier from Karawang and the ceramic supplier

from Cilegon be replaced with suppliers in the Bekasi region and close to XYZ housing in addition to time efficiency.

As a consequence of interviews and brainstorming, 4 foremen and a field supervisor who had a deeper understanding of the XYZ dwelling

Customer Demand

construction process were given answers recommendations. Reducing eliminating waiting activities that take place is the suggested solution and action for waste delay. Finding the cause of the waiting activity must come first if it is caused by materials that are late in arriving at the project site. For instance, the lack of sufficient laborers and material transportation (carts) is the basis of the issue, so the foreman must immediately plan on collaborating with the logistics officer. Therefore, the foreman must prepare to collaborate with the logistics officer right once. If the supplier's delayed delivery of the material was the cause of the issue, the foreman and the logistics team will work with the supplier to plan an order and set a delivery date for the supply. In contrast, the time wasted waiting for the results of earlier activity to be completed is caused by other waste, such as excess production, flaws, motion, transportation, and processing. It is advised that foremen and field supervisors give employees who are carrying out the development process close work supervision. This oversight is done on a regular basis to ensure that the job is completed in line with the standards and specifications.

While for waste inventory, suggestions and solutions are made to improve the number of employees who are knowledgeable about construction material issues (logistics). To prevent goods from being damaged, the employee must know how to properly store and arrange it in a warehouse. Additionally, to ensure that there is never a material shortage and construction workers are left waiting, logistics staff members must constantly coordinate with contractors and foremen regarding the availability of material.

5. DISCUSSION

Dwelling projects are development initiatives that result in a lot of housing units being developed all at once. Housing developments are a sign of waste in the construction process, just like other construction projects are. While house

construction projects are being implemented, there are still issues with the way the work is being done, which causes project completion to be delayed. It was determined that delay was a significant obstacle to effective project management. According to Wa'el et al. (2007), delays are a prevalent concern in most projects, while their severity varies greatly from one project to the next and one industry to the next. Project delays are situations that extend the project's timeline for completion of the entire or a portion of it (Chan, et al, 2002). Delays not only impair project completion but can also result in cost overruns, relationship and management issues, and other causes of inefficiency (Sambasivan, et al 2007). Delays are significant occurrences that can make project managers uneasy (Carden, 2007), and they can have negative effects on a project's economic viability, productivity, costs, and possibilities (Long et al., 2004).

VSM is an effective lean tool used to find out in detail the construction process carried out by contractors. VSM will identify the waste that occurs in each process, so that it will be able to know the right solutions and recommendations to handle it. As Sawhney (2011) argues that VSM allows a systematic view of the process, identifies activities that bring value (Value Adding / VA) and does not bring value (non-value added / NVA) in the process flow, so that elimination of waste be carried out and provide improvement according to lean principles.

REFERENCES

[1] S. Alwi, K. Hampson, S.C. Mohamed. (2002). "Factors influencing contractor performance in Indonesia: A study of non-value adding activities", International Conference on Advancement in Design, Construction, Construction Management, and Maintenance of Building Structure, Bali: ADCCMBS, pp. 20-34, 2002.

[2] A. O. Ralph and R. Iyagba. (2012). "Factors Affecting Contractor Performance: A Comparative Study of Non Value-Adding

Activities in Nigeria and Indonesia", **vol. 3**, no. 5, pp. 467–474.

- [3] Abdul-Rahman, Hamzah ., M. Hassen Al-Tmeemy, Samiaah., Harun , Zakaria., , Kho, Mei Ye. (2012). "The Major Causes of Quality Failures in the Malaysian Building Construction Industry, Research & Innovation", University of Malaya, 50603 Kuala Lumpur, Malaysia.
- [4] Aziz, Remon Fayek., Hafez, Sherif Mohamed. (2013). "Applying Lean Thinking in Construction and Performance Improvement", Structural Engineering Department, Faculty of Engineering, Alexandria University, Egypt.
- [5] Aki Pekuri., Harri Haapasalo., Maila Herrala.(2013). "Productivity and Performance Management Managerial Practices in The Construction Industry", International Journal of Performance Measurement, 2011, Vol. 1, 39 58.
- [6] Barathwaj, R., Singh, R.V., G.I, Gunarani. (2017). "Lean Construction: Value Stream Mapping for Residentials Construction", International Journal of Civil Engineering and Technology (IJCIET), Vol 8, Issue 5, pp 1072 1086.
- [7] Gresh, John. (2011). "Application of Lean Principles and Practices in Construction Management", www.iienet2.org.
- [8] Haapasalo, H., Ingalsuo, K. and Lenkkeri. T. (2006). "Linking Strategy Into Operational Management A Survey of BSC Implementation in Finnish Energy Sector", Benchmarking: An International Journal 13 (6).
- [9] Handoko, T. Hani. (2004). "Personnel Management and Human Resources", Second Edition of The Fourteenth Print, Yogyakarta: BPFE.
- [10] Koskela, Lauri., Howell, Greg., Ballard, Glenn and Tommelein, Iris. (2006). "The Foundations of Lean Construction", Research Gate.
- [11] O'Connor, R and Swain, B. (2013). "Implementing Lean in Construction: Lean

Tools and Techniques – an Introduction". C730, CIRIA, London (ISBN:978-0-86017-732-6). Go to: www.ciria.org/service/lean. [12] P.O. Akanni, A.E. Oke. O.A. "Impact Akpomiemie. (2015).Environmental Factors on Building Project Performance in Delta State, Nigeria", Housing and Building National Research Journal, Center, **HRBC** http://ees.elsevier.com/hrbcj. [13] Rother dan Shook, Value Stream

- Mapping. (2009).
- http://courses.washington.edu/ie337/ValueStream Mapping.pdf.
- [14] Suparno, et al. (2006). "Planning and Housing Development", ANDI Publisher, Yogyakarta.
- [15] Simanjuntak, Payaman J. (2005). "Management and Performance Evaluation", Jakarta: Institution Publisher Faculty of Economics, University of Indonesia.
- [16] S.O. Cheung., H.C.H. Suen., K.K.W. Cheung. (2004). "PPMS: a Web Based Construction Project Performance Monitoring System". Autom. Construction. 13 (3) (2004 May): 361 366.
- [17] S.Ng. Thomas., E. Palaneeswaran., M.M. Kumaraswamy. (2002). "A Dynamic e-Reporting System for Contractor's Performance Appraisal", J, Adv. Eng, Software 33 (6) (2002 June) 339 349.
- [18] Wulan Puspitasari, Chapter 2 (Literature Review). (2008). http://www.digilib.itb.ac.id/files/disk1/60 8/jbptitbpp-gdl-wulanpuspi-30376-3-2008ts-2.pdf.
- [19] Yu, Haitao., Al-Hussein, Mohammed. (2009). "Development of Lean Model for House Construction Using Value Stream Mapping", Journal of Construction Engineering and Management.